


Product data sheet



H₂ Pipes (PPH2)

Product specification

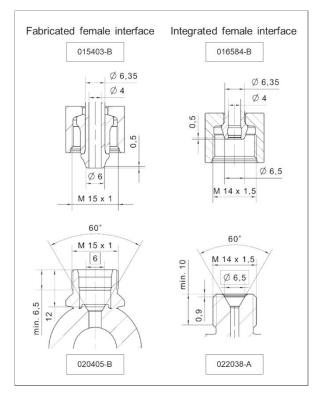


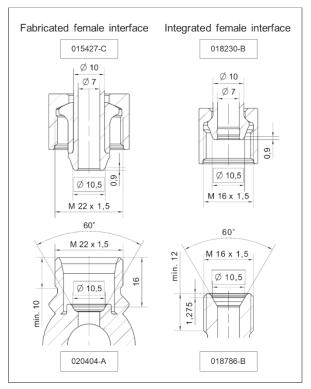
P+P's H₂ pipes are used to ensure the safe supply and distribution of hydrogen in mobile and stationary hydrogen applications.

With its certified metallic swage head connection, a reliable re-assembly is guaranteed.

By specifically varying the pipe dimensions, it is possible to meet the customer's specifications and installation space requirements in the best possible way.

Technical features





The following variants are currently under validation at P+P:			
H ₂ Pipes			
Technical data			
Inner pipe diameter	4 mm		
Outer pipe diameter	6.35 mm		
Length pipe	max. 1.5 m		
Material	PPH2 ¹⁾		
Surface protection	Zn, Zn-Ni		
Sealing type	Metal-to-metal		
Interfaces Thread definitions			
Fabricated female interface (015403-B)	M15×1-6H		
Integrated female interface (016584-B)	M14×1.5-6H		
Operating conditions			
Operating temperature	−40 to +85 °C		
Nominal working pressure (50.000 cycles)	up to 700 bar		
Burst pressure	> 3900 bar		
Medium	Hydrogen		
Leakage rate	<10 Ncm ³ /h		

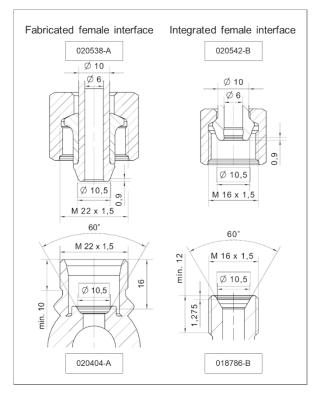
H ₂ Pipes			
Technical data			
Inner pipe diameter	7 mm		
Outer pipe diameter	10 mm		
Length pipe	max. 1.5 m		
Material	PPH2 ¹⁾		
Surface protection	Zn, Zn-Ni		
Sealing type	Metal-to-metal		
Interfaces Thread definitions			
Fabricated female interface (015427-C)	M22×1.5-6H		
Integrated female interface (018230-B)	M16×1.5-6H		
Operating conditions			
Operating temperature	−40 to +85 °C		
Nominal working pressure (50.000 cycles)	up to 350 bar		
Burst pressure	> 3000 bar		
Medium	Hydrogen		
Leakage rate	<10 Ncm ³ /h		

1) PPH2 is a protected designation of the Poppe + Potthoff Präzisionsstahlrohre GmbH

The actual product may differ from the illustrations shown. Subject to change without notice. All rights reserved. PD-0004 | Version 003 | 10.07.2023

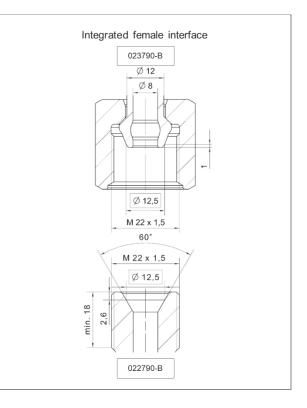
e 11 ...

Technical features



The following variants are currently under validation at P+P:

H ₂ Pipes			
Technical data			
Inner pipe diameter	6 mm		
Outer pipe diameter	10 mm		
Length pipe	max. 1.5 m		
Material	PPH2 ¹⁾		
Surface protection	Zn, Zn-Ni		
Sealing type	Metal-to-metal		
Interfaces Thread definitions			
Fabricated female interface (020538-A)	M22×1.5-6H		
Integrated female interface (020542-B)	M16×1.5-6H		
Operating conditions			
Operating temperature	−40 to +85 °C		
Nominal working pressure (50.000 cycles)	up to 700 bar		
Burst pressure	> 4300 bar		
Medium	Hydrogen		
Leakage rate	<10 Ncm ³ /h		



H ₂ Pipes	
Technical data	
Inner pipe diameter	8 mm
Outer pipe diameter	12 mm
Length pipe	max. 1.5 m
Material	PPH2 ¹⁾
Surface protection	Zn, Zn-Ni
Sealing type	Metal-to-metal
Interfaces Thread definitions	

Integrated female interface (023790-B)	M22×1.5-6H	
Operating conditions		
Operating temperature	−40 to +85 °C	
Nominal working pressure (50.000 cycles)	tbd	
Burst pressure	tbd	
Medium	Hydrogen	
Leakage rate	<10 Ncm ³ /h	

1) PPH2 is a protected designation of the Poppe + Potthoff Präzisionsstahlrohre GmbH

The actual product may differ from the illustrations shown. Subject to change without notice. All rights reserved. PD-0004 | Version 003 | 10.07.2023

Certification & safety information

The product may only be used after installation by qualified personnel according to the corresponding installation guide. Usage for production of commercial goods is only permitted in certified countries. Otherwise, the product may only be used for testing purposes.

NOTE

Only to use with dry hydrogen according to DIN EN 17124 (3.7 or higher). Under all circumstances avoid contact with moist and/or water on the inner surface due to the risk of corrosive effects.

Certificates					
Europe					
	6.35×4	10×7	10×6	12×8	
EC79/2009, EU406/2010	Certified	Certified	Pending	Pending	
UN/ECE R134	n/a ²⁾	n/a	n/a	n/a	
North America (USA, Canada)					
	6.35×4	10×7	10×6	12×8	
HGV 3.1-2022	Tests passed ³⁾	n/a	n/a	n/a	

2) UN/ECE R134 does not include specific testing of pipes.

3) HGV 3.1-2022 explicitly mentions only stainless steel pipes. Nevertheless, 6.35×4 PPH2 pipes were successfully tested according to HGV 3.1-2022.

Poppe + Potthoff GmbH

Dammstraße 17 32824 Werther Germany Phone: +49 (0) 5203 91 66 0 Fax: +49 (0) 5203 91 66 100 info@poppe-potthoff.com www.poppe-potthoff.com

